# 600 SERIES

## ARTICULATING BOOM LIFTS



# **Performance**

Platform Height		
600A	60 ft 5 in.	18.42 m
600AJ	60 ft 7 in.	18.47 m
Horizontal Outreach		
600A	39 ft 7 in.	12.07 m
600AJ	39 ft 9 in.	12.10 m
Up and Over Clearance	26 ft 7 in.	8.1 m
Swing	360 Degrees Continuous	
Platform Capacity		
Restricted (600A)	1,000 lb	450 kg
Platform Capacity		
Unrestricted	500 lb	227 kg
Platform Rotator	180 Degrees Hydraulic	
Jib Range of Articulation (600AJ)	130 Degrees (+70, -60)	
Weight		
600A	22,150 lb	10,047 kg
600A Narrow	24,100 lb	10,931 kg
600AJ 600AJ Narrow	23,050 lb	10,455 kg
	24,200 lb	10,977 kg
Max. Ground Bearing Pressure 600A	77 nci	Γ Γ lælem?
600A Narrow	77 psi 94 psi	5.5 kg/cm² 6.6 kg/cm²
600A1	75 psi	5.27 kg/cm <sup>2</sup>
600AJ Narrow	94 psi	6.6 kg/cm <sup>2</sup>
Drive Speed 2WD	4.25 mph	6.8 kph
Drive Speed 4WD	4.25 mph	6.8 kph
Gradeability 2WD	30%	•
Gradeability 4WD	45%	
Axle Oscillation	8 in.	20.4 cm
Turning Radius Inside/Outside		
2WS	11 ft. 5 in./17 ft. 8 in.	3.48 m/5.38 m
4WS	5 ft. 6 in./11 ft. 8 in.	1.68 m/3.56 m
Narrow Models		
4WS	5 ft. 7 in./11 ft. 2 in.	1.7 m/3.4 m

# **Standard Specifications**

### **Power Source**

Dual Fuel Engine GM Vortec 3000 MPFI	82 hp	61 kw	
Diesel Engine Deutz D2011L04 Fuel Tank Capacity	63.3 hp 30 gal.	47.2 kw 113.6 L	
Hydraulic System			
<ul> <li>Capacity</li> </ul>	30.6 gal.	115.8 L	

12V DC

### **Tires**

· Auxiliary Power

• Standard	IN355/55D-6.25 Low Profile
Narrow Models	14 x 17.5 Air Boss
<ul> <li>Optional</li> </ul>	Foam-Filled



# **Standard Features**

- · Oscillating Axle
- 180 Degree Hydraulic Platform Rotator
- 110V-AC Receptacle in the Platform
- 5 Degree Tilt Alarm/Indicator Light
- Swing-Out Engine Tray
- 12V-DC Auxiliary Power
- · Hourmeter
- Horn

- Control ADE® System
- · Proportional Controls
- · Gull-Wing Engine Hood
- Platform Console Machine Status Light Panel\*
- Lifting/Tie Down Lugs
- All Motion Alarm
- Glow Plugs (Diesel Engines)
- \* Provides indicator lights at platform control console for system distress, 5 degree tilt light, and foot switch

# **Accessories & Options**

- Platform: 36 x 72 in. (0.91 x 1.83 m)
- Fall Arrest Platform, Rear Entry1: 36 x 96 in. (0.91 x 2.44 m)
- · Self-Closing Gate
- Mesh to Top Rail Bolt-on Aluminum
- Soft Touch System
- Operator Tool Tray
- 43.5 lb (19.7 kg) Propane Tank
- Cold Weather Start Kit<sup>2</sup>
- Hostile Environment Kit<sup>3</sup>

- Light Package<sup>4</sup>
- · Platform Worklights
- Flashing Amber Beacon
- Arctic Package<sup>5</sup>
- · Accessory Packages:
  - SkyPower®
  - SkyWelder®
  - SkyGlazier®
  - SkyCutter®
  - Pipe Rack
- 1. Foam-filled tires required.

- Foam-filled tires required.
   Includes glow plugs (Diesel), battery heater, oil tank heater.
   Includes console cover, boom wipers and cylinder bellows.
   Includes head and tail lights, and platform worklights.
   Includes arctic hydraulic hoses (drive and steer only) and main boom cable, arctic hydraulic oil, extreme cold engine oil, fuel conditioner, engine block heater, battery blanket, glow plugs, hydraulic tank heater, and oversized footswitch.4. Not available on Multi-Powered models.
   2WD only.
   Includes head and tail lights, and platform worklights.
   Includes hydraulic tank heater, battery heater, and heater pad for block.

Note: Some options may increase lead time, and some option combinations may not be available.

# **600 SERIES**

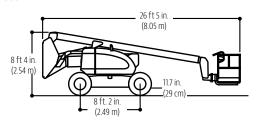
## ARTICULATING BOOM LIFTS

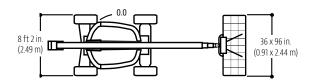


### **Dimensions**

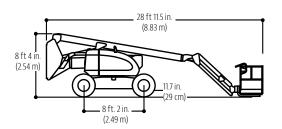
All dimensions are approximate.

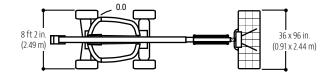
#### 600A





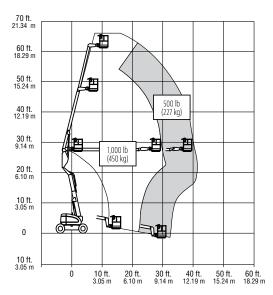
#### 600AJ



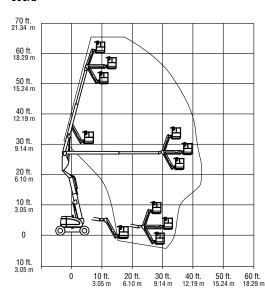


## **Reach Diagram**

#### 600A



#### 600AJ





# The JLG "1 & 5" Warranty

JLG Industries, Inc. backs its products with its exclusive "1 & 5" Warranty. We provide coverage on all products for one (1) full year, and cover all specified major structural components for five (5) years. Due to continuous product improvements, we reserve the right to make specification and/or equipment changes without prior notification. This machine meets or exceeds applicable OSHA Regulations in 29 CFR 1910.67, 29 CFR 1926.453, ANSI A92.5-2006, and CSA Standard CAN3-B354.2-M82, as originally manufactured for intended applications.

Part No.: 3131120 R051410 Printed in USA

### JLG Industries, Inc.

1 JLG Drive McConnellsburg, PA 17233-9533 Telephone 717-485-5161 Toll-free in US 877-JLG-LIFT Fax 717-485-6417

www.jlg.com

**An Oshkosh Corporation Company**